

# Dates


The cohort will meet at 10:00am (eastern) on dates below:

- Wed, Jan 10
- Wed, Feb 7
- Wed, March 6
- Wed, April 10
- Wed, May 8
- Wed, June 5



Lifelong learning is the new normal. It is the recognition that learning never stops as we mature and age.

Lifelong faith formation is accompanying people throughout life as they mature in faith and discipleship, learn more deeply about the Christian faith and how it informs and forms their lives today, and practice their Christian faith in all the arenas of their lives.



5

# Church as a Community of Learners

Where everyone is a teacher and everyone is a learner

Accompanying each other



How can a church become a center for lifelong learning and faith formation for all ages and generations?

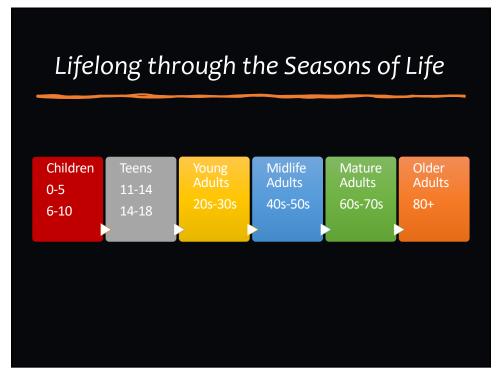
7

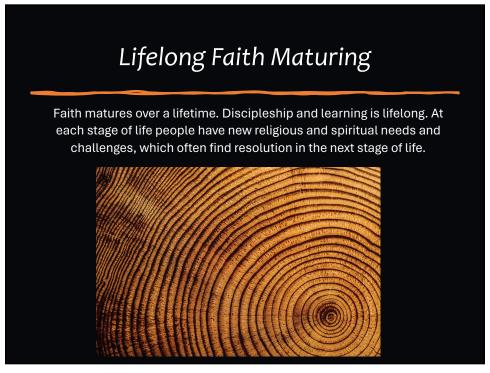
# Expectations / Outcomes

- How to involve more of my leaders in making lifelong faith formation this a regular part of church life? Build investment
- 2. What are our goals? We have a vision statement connect, grow, serve what do those mean? Common language and vision
- 3. Involve the community in service, focus on children and older adults, gap with families, midlife adults (30-50)
- 4. Create a framework to picture long term vision build on strengths, identify areas for growth; allocate time and develop leadership team
- Commit to stop working in siloes, figure out a model to invest in, and convince the community; cohort a place of accountability, encouragement
- Working on a blueprint we all can work on, have a connection, a priority for all of us
- Making our staff see how important this for our church and our sustainability
- 8. Leadership structures, leaders for ministries/ages, volunteer leadership,
- 9. How to stop doing things and process

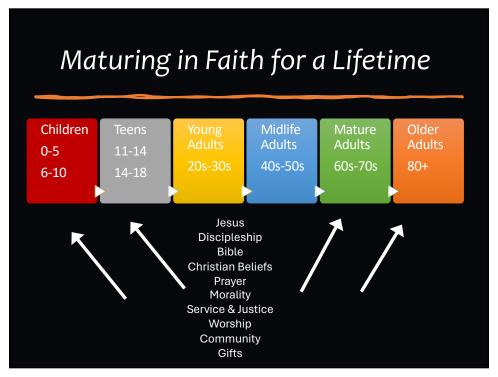
# Vision & Practices of Lifelong Faith Formation

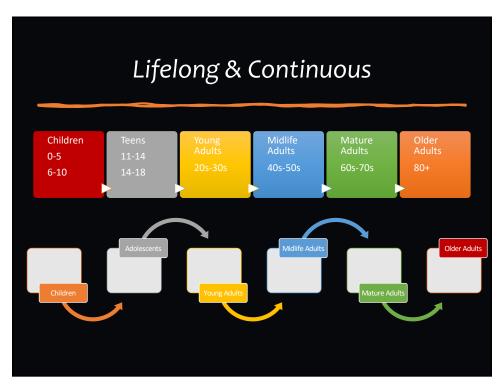
9

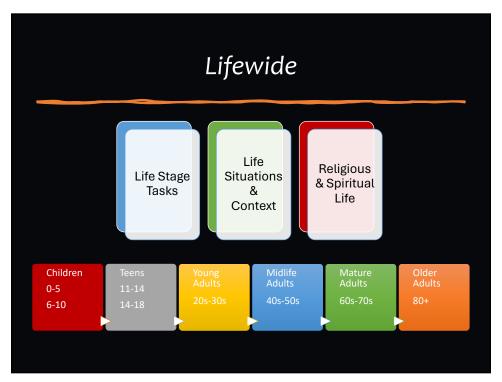




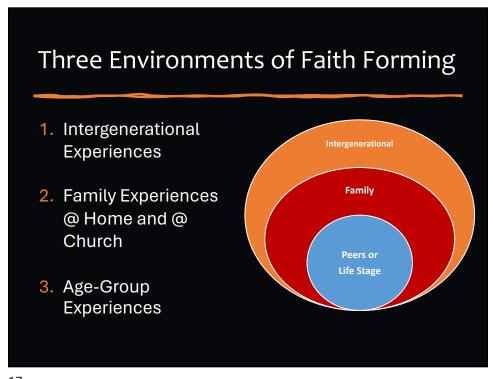


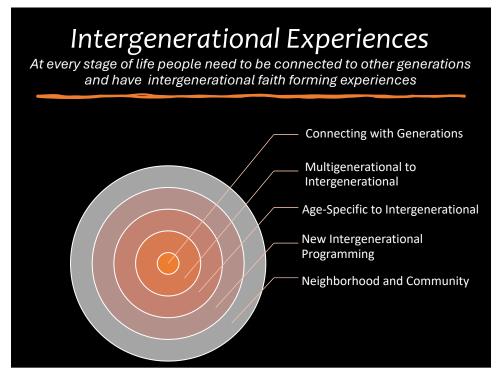


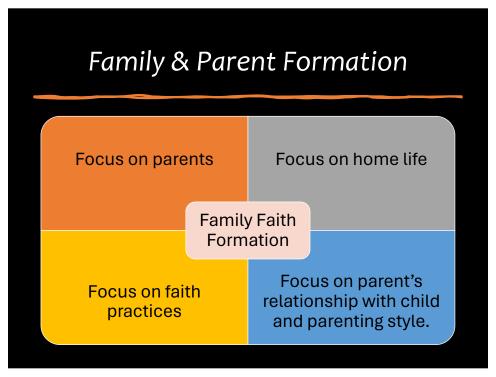






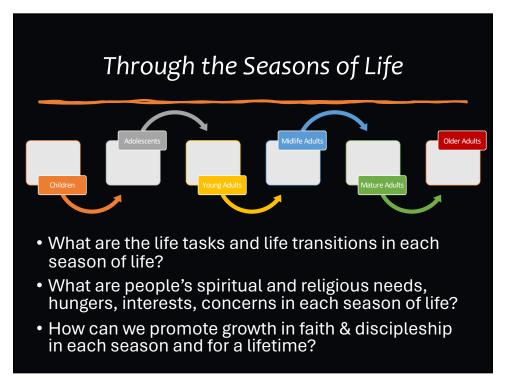


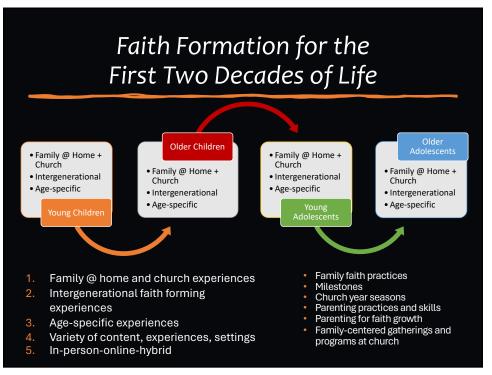




# Diverse Programming

- ✓ A menu of faith-forming experiences for families and individuals in intergenerational, family, and life stage settings
- ✓ A variety of content, programs, activities, and resources to address a diversity of needs
- ✓ A variety of formats: on your own, mentored, at home, in small groups, and in large groups
- $\checkmark$  A variety of settings: in-person, online, and hybrid
- ✓ A variety of schedules: in-person, online, hybrid
- ✓ Available anytime & anywhere





# Families with Children 0-5

- Baptism preparation that engages the parents in their own faith growth and prepares them for nurturing faith in young children
- Mentors from the church community (e.g., grandparents) to accompany parents on the journey from Baptism to start of school
- 3. Faith practices Bible stories, prayers, meal rituals, values
- 4. Seasons of the year activities
- 5. Milestones birthdays, baptism anniversaries, "first" milestones, entry to preschool and kindergarten
- Parenting knowledge understanding young child development and practices for effective parenting of young children
- Parenting for faith skills reading a Bible story, praying with a young child, having faith conversations
- 8. Online group for parents of young children
- 9. Gatherings for parents and for families at church

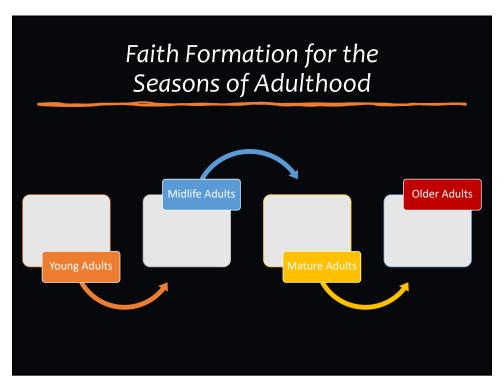
At Church

At Home

Online

Hybrid

23



# Faith Formation for the Seasons of Adulthood

- 1. Focus on people's lives and religious needs
- 2. Address the diversity of adult faith and religious/spiritual practice
  - ✓ Vibrant faith and active engagement
  - Occasional engagement and faith is less central to life
  - Spiritual, but not engaged with a faith community
  - Unaffiliated, uninvolved, religion not important
- 3. Develop formation around . . .
  - Adult life tasks & transitions
  - Scripture
  - Beliefs
  - ✓ Liturgy & worship
  - ✓ Justice & service
  - ✓ Prayer & spiritual life
  - And more

25

# Faith Formation for the Seasons of Adulthood

- 4. Tailor faith formation to the adult faith profiles
  - 1. Taste & See Experiences
  - 2. Refresher Experiences
  - 3. Growing Experiences
  - 4. Go Deeper Experiences
- 5. Provide a variety of offerings and programming
  - ✓ Content, programs, activities
  - Formats—on your own, mentored, small groups, and large groups
  - Times to participate and scheduling options (synchronous and asynchronous)
  - Hybrid, online, and gathered

## Personalized

- Develop pathways of faith formation tailored to the four spiritual-religious identities
  - Actives: people of vibrant faith and engagement
  - Occasionals: people of moderate faith and occasional engagement
  - Spirituals: people who are spiritual but not religious
  - Unaffiliated: people who are not spiritual and not religious
- Offer content, experiences, and activities tailored to different spiritual-religious identities

27

# Goals for Lifelong Faith Formation

## Activity

#### Activity: Your Church's Vision of Maturing in Faith

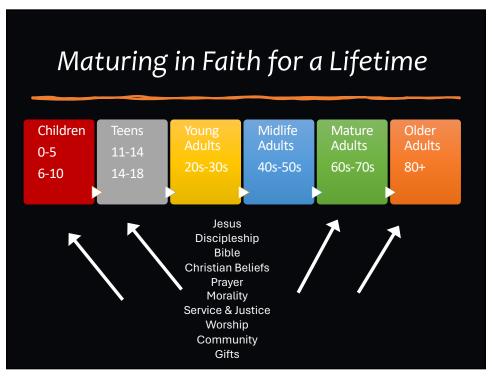
- What are your church's goals (vision) for lifelong maturing in faith and discipleship for all ages and generations?
- What would you change/revise/add to your church's goals for lifelong maturing in faith?

#### Reflection & Application

- How do your goals for maturing in faith inform or guide faith formation with all ages and generations? How do you see these goals reflected in your practice of lifelong faith formation?
- How can your vision of maturing in faith inform what you are trying to accomplish in the lives of people at each stage of life from childhood through older adulthood?

29

### Goals for Maturing in Faith Jesus Gifts & Discipleship Talents Community Bible Goals Beliefs & Teachings Seasons Prayer & Spiritual Service, Justice. Creation Life



Maturing in Faith Goals		
Jesus	Developing and sustaining a personal relationship and commitment to Jesus Christ	
Discipleship	Living as a disciple of Jesus Christ and making the Christian faith a way of life	
Bible	Reading and studying the Bible—its message, meaning, and application to life today	
Teachings	Learning the Christian story and foundational teachings of the Catholic faith and integrating its meaning into one's life	
Praying	Praying—together and by ourselves—and seeking spiritual growth through spiritual disciplines	

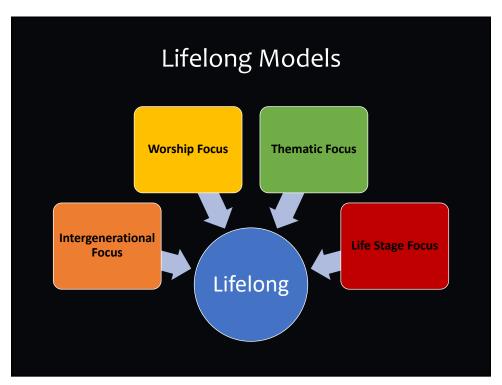
Maturing in Faith Goals		
Morality	Living with moral integrity guided by Christian ethics and values	
Serve, Justice	Living the Christian mission in the world—serving those in need, caring for God's creation, and acting and advocating for justice and peace.	
Worship	Worshipping God with the community at Sunday worship, ritual celebrations, and the seasons of the church year	
Engaged	Being actively engaged in the life, ministries, and activities of the faith community	
Gifts	Practicing faith in Jesus Christ by using one's gifts and talents within the Christian community and in the world	

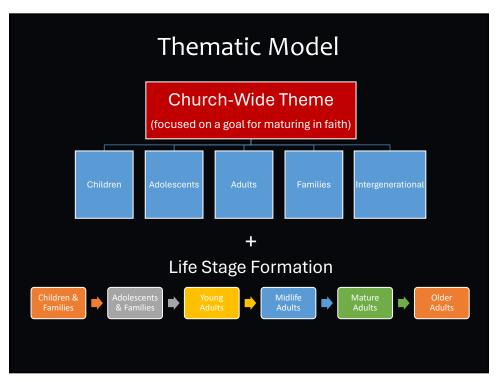
# Models of Lifelong Faith Formation

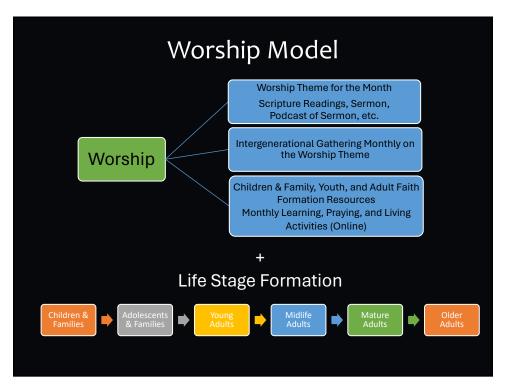
# Activity

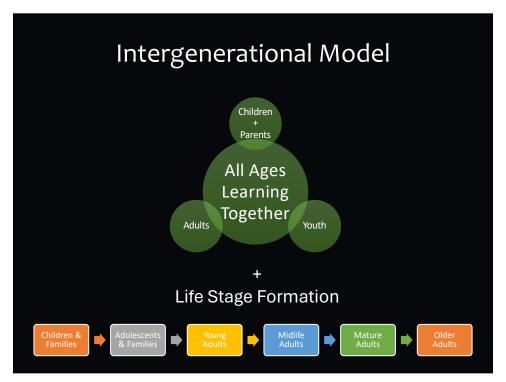
- 1. Review the four models.
- 2. Name your current model.
- 3. Analyze your church model.
- 4. Use the four models to design your model.

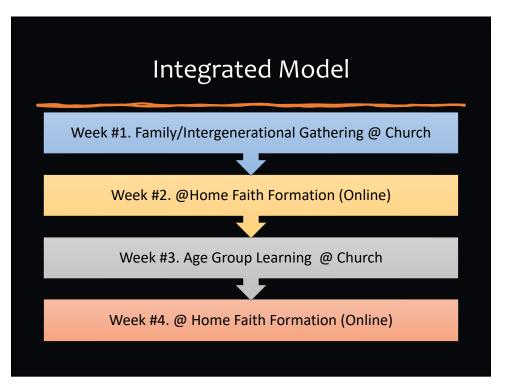
35

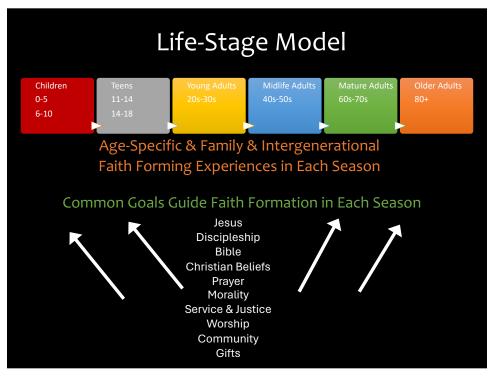


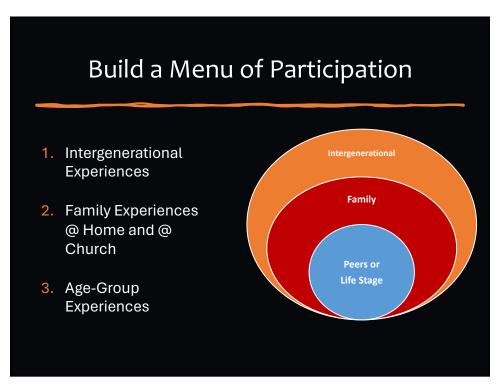




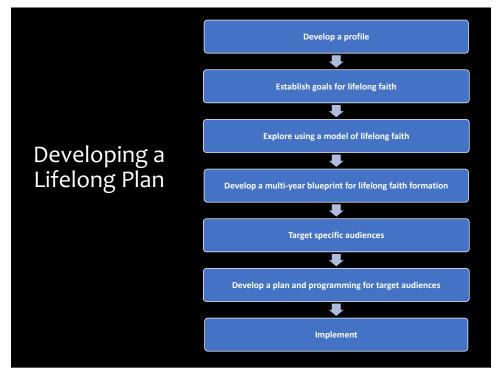












## Review & Analyze

#### **Review Profile of Lifelong Faith Formation Today**

#### **Analyze Your Profile**

- 1. What do we need to continue doing?
- 2. What do we need to stop doing?
- 3. What needs to be strengthened or improved?
- 4. What needs to be expanded or needs to be extended to reach and engage more people?
- 5. What do we need to start doing? What new initiatives need to be created to address gaps, respond to new needs and challenges, engage new audiences?

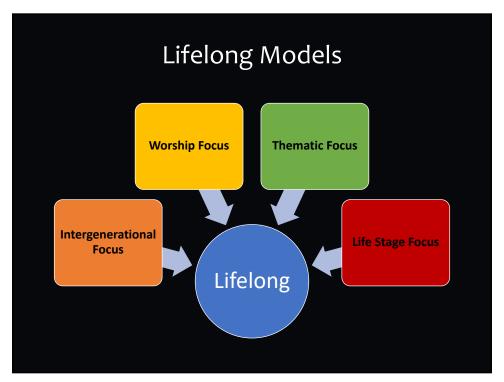
45

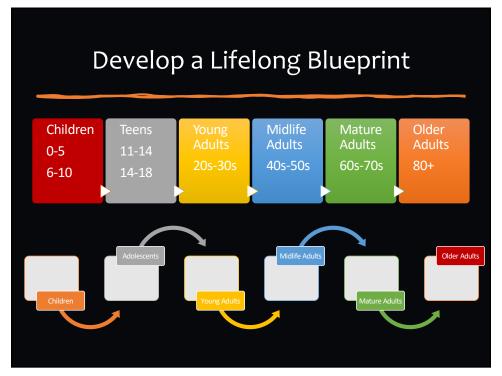
# Explore a Model

#### **Explore Using a Model of Lifelong Faith Formation**

If you are using a model of lifelong faith formation, how will that influence the work of creating a plan for lifelong faith formation:

- > Thematic Model
- Worship-Centered Model
- Intergenerational Model
- Life Stage Model





## Select & Describe an Audience

Select Your Target Audience: Life Stage(s) or Family Life Stage

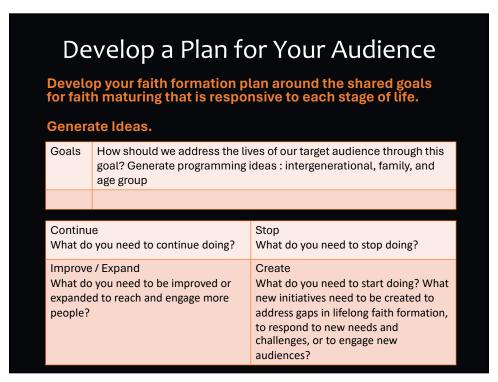
Identify the major life tasks and interests, life transitions, and spiritual and religious needs of people you want to address at this stage of life?

49

# Focus on One Season of Life



- 1. What does faith formation look like right now?
- 2. What does faith formation look like in the Earlier Stage and in the Next Stage of life?





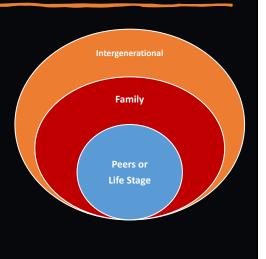
# Programming

- ✓ A menu of faith-forming experiences for families and individuals in intergenerational, family, and life stage settings
- A variety of content, programs, activities, and resources to address a diversity of needs
- ✓ A variety of formats: on your own, mentored, at home, in small groups, and in large groups
- ✓ A variety of settings: in-person, online, and hybrid
- ✓ A variety of schedules: in-person, online, hybrid
- ✓ Available anytime & anywhere

53

# **Incorporating Three Environments**

- Intergenerational Experiences
- 2. Family Experiences@ Home and @Church
- 3. Age-Group Experiences



# Personalized

Offer content, experiences, and activities to address different spiritual-religious identities:

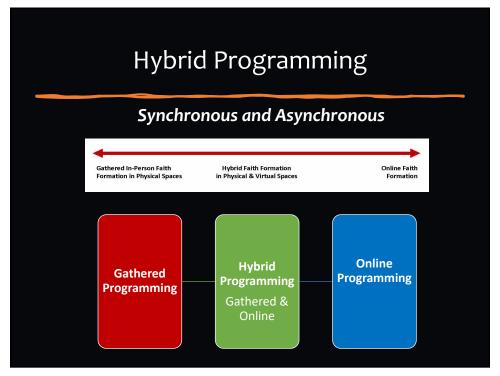
- Actives: people of vibrant faith and engagement
- Occasionals: people of moderate faith and occasional engagement
- Spirituals: people who are spiritual but not religious
- Unaffiliated: people who are not spiritual and not religious

55

#### First Two Decades of Life Older Children • Family @ Home + • Family @ Home + Church Church • Family @ Home + • Family @ Home + Intergenerational Intergenerational Church Church • Age-specific Age-specific Intergenerational Intergenerational Age-specific Age-specific Family faith practices Milestones Family @ home and church experiences Intergenerational faith forming Church year seasons Parenting practices and skills experiences Parenting for faith growth Age-specific experiences Family-centered gatherings and Variety of content, experiences, settings programs at church In-person-online-hybrid

#### Families with Children 0-5 1. Baptism preparation that engages the parents in their At Church own faith growth and prepares them for nurturing faith in young children 2. Mentors from the church community (e.g., At Home grandparents) to accompany parents on the journey from Baptism to start of school 3. Faith practices - Bible stories, prayers, meal rituals, Online values 4. Seasons of the year activities 5. Milestones - birthdays, baptism anniversaries, "first" Hybrid milestones, entry to preschool and kindergarten 6. Parenting knowledge - understanding young child development and practices for effective parenting of young children Parenting for faith skills - reading a Bible story, praying with a young child, having faith conversations 8. Online group for parents of young children 9. Gatherings for parents and for families at church

57

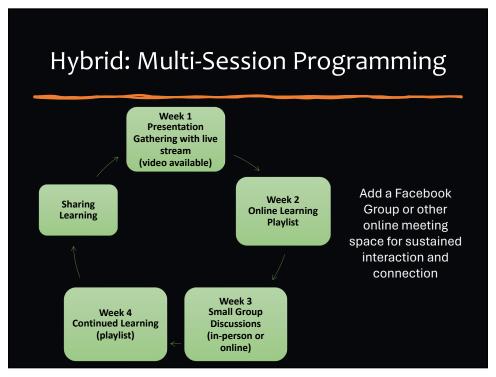


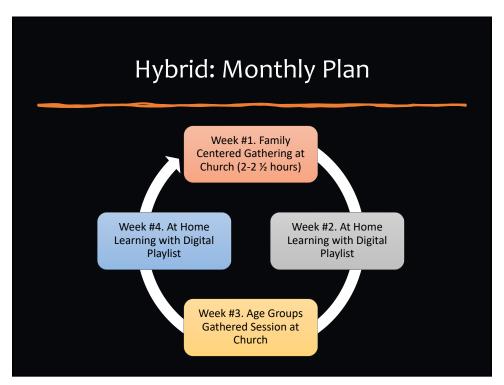
# One Program, Multiple Formats

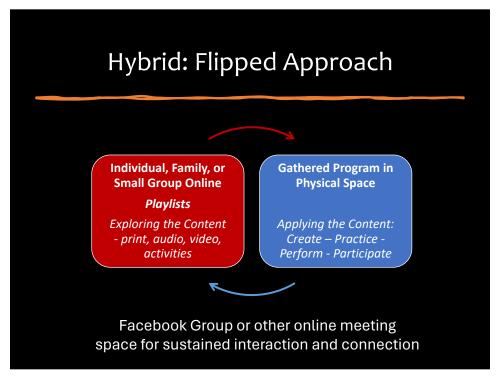
- Large group physical gathering: People gather at church for a program, presentation, experience + Live Stream + Video Recording
- 2. **Small group physical gathering:** People gather in small groups in homes or coffee shops or other conducive setting, watch the video, read and reflect on the content, and discuss the content.
- Small group online setting: People gather online in a small group (Zoom) to watch the video together, read, reflect, and discuss.
- **4. Hybrid**: People watch the video and read an article on their own, share reflections in a Facebook group (asynchronous), meet together to discuss the program (synchronous).
- **5. Online independent**: People complete the learning program on their own.

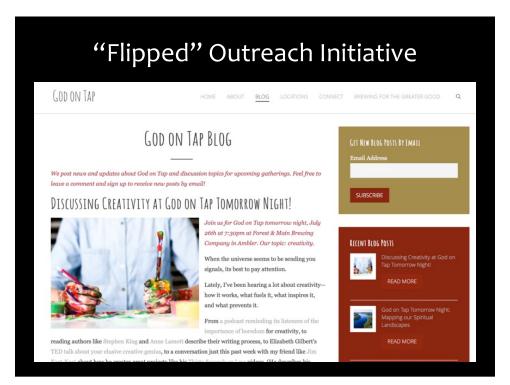
59

#### Hybrid: Process Experiencing **Preparing** Living What types of How will you design • How will you experiences, the event or utilize sustain/extend the programming, an existing event? event? activities, and How will you What types of resources will you facilitate or guide experiences, develop to prepare programs, activities, people's experience people for the of the event? and resources will event? Type of Experiences: you offer people? Physical and online sacraments, Sunday Physical and online settings worship, Church settings • Independent, small year, family • Independent, small group, large group programs, parent group, large group Online playlists programs, etc. Online playlists











# "Flipped" Confirmation Program

- On Your Own: Engage young people with a monthly learning playlist—watching videos, reading short articles, praying, writing reflections in a journal—on the theme.
- In a Small Group: Have young people participate in one online small group experience to discuss the content in the playlist and what they are learning.
- In a Large Group: Involve young people in a monthly meeting with all groups for community sharing, interactive activities, short presentations, and ideas for living faith.



Our Confirmation preparation program has two components: Once a month in-person classes and an online study. The online study is a place for students to develop their faith weekly by completing multimedia lessons which include videos, reading, Saint reflections, multiple-choice questions and online small group discussions. Each small group has their own online space to discuss faith topics, ask questions, and pray for one another.

- 1. Class Sessions Once a month (7 in total/year)
- 2. Online Sessions 3 per month
- 3. "Insight" Youth Group Meetings Attend 3 per year
- 4. Service Projects 2 per year
- 5. Retreat Year 1 and 2

67



# Becoming a Community Learning Center

- Move church programs out into community spaces
- Open-up church programs to the whole community
- Create community-based programming
  - Parenting programs and resources
  - Mental health programs
  - · Life skills courses for teens and young adults
  - Career and life mentoring or coaching, especially for young adults
  - Events for families or the whole community: concerts, movie nights, community-wide service projects, art, drama, etc.
  - Programs and activities designed for older adults at the senior center or adult living center or nursing home.
  - Dinner Church ministry that brings people together over a meal to share stories, build relationships, and engage spiritually.

69

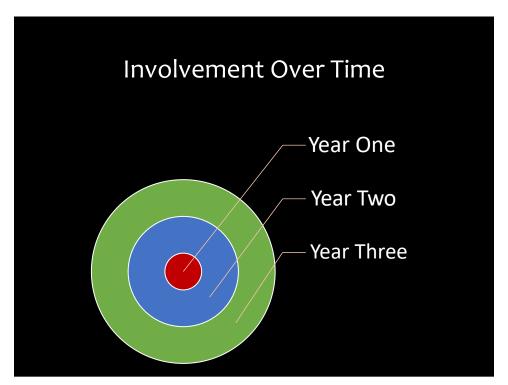
# Implementing & Building Capacity

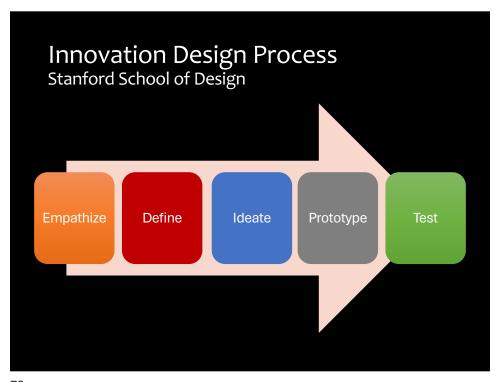
# Planning sustain – enhance – expand – create (and stop things that aren't working) • Short-Term Planning – ideas that can be integrated into existing plans and programs OR can be designed and

- existing plans and programs OR can be designed and implemented quickly in the 2022-23 program year

   Mid-Term Planning ideas that need more design time and
- Mid-Term Planning ideas that need more design time and that can be implemented within one or two years (2023-24)
   Long-Term Planning ideas that need design time, piloting
- Long-Term Planning ideas that need design time, piloting and testing, and then implementation over the next several years

71





## Creating & Sustaining New Projects

HOW TO CHANGE THINGS.

- 1. Follow the bright spots:
  - When creating investigate what's working and clone it.
  - When sustain, collect feedback (stories, audio, photos) and share it widely
- 2. Point to the destination:
  - Change is easier when you know where you're going and why it's worth it.
  - Paint a picture of what's happening in people's lives because of the new project.
- 3. Script the critical moves:
  - Don't think big picture, think in terms of specific behaviors.
  - · Guide the team through the steps.
- 4. Find the feeling:
  - Knowing something isn't enough to cause change. Make people feel something. Build an emotional and rational case for change.
- 5. Plan for small wins that lead to significant innovations.

# Planning Template

This design process uses the following template to develop implementation plans for each goal:

**Goal**: What do we want to accomplish?

**Strategies/Activities**: How we will accomplish the objectives over three years?

Year 1

Year 2

Year 3

**Personnel**: Who will lead and implement the objectives? **Resources**: What resources are needed to implement the objectives?

75





# Capacity Assessment

- 1. What capacities do we require to implement our ministry plans for the coming vear?
  - What will our plans require of the pastor and professional ministry leadership (competencies, skills, processes and procedures)?
  - What volunteer leaders will be required for our plans, and what competencies (knowledge and skills) and resources will they need to perform effectively (tools and resources)?
  - What material resources (facilities, communication, technologies, print and digital resources) will our plans require?
  - What financial resources will our plans require?
- 2. What capacities (resources) do we already have available to us for the coming year within our church community (people, programs, resources, finances), and outside our church in other religious congregations, schools and colleges, community organizations, denominational agencies—regional and national?
- 3. What capacities (resources) do we need to develop or enhance in order to implement our plans and flourish as a community (or ministry)?

77

# Capacity Building

- Utilize the abundance of resources print, audio, video, digital
   for lifelong faith formation.
- 2. Utilize the resources in the community and other congregations.
- 3. Cultivate the gifts in the church community: everyone's a learner and everyone's a teacher.
  - Work with the time commitments that fit people's schedules.
  - Offer a variety of roles with varying levels of responsibility and time commitments.
  - Develop leadership roles with fewer tasks and divide up a large leadership role into smaller responsibilities.
  - Design a program with a primary leadership role (teaching, presenting, facilitating activities) and support roles.
  - · Design programming in shorter units of time.